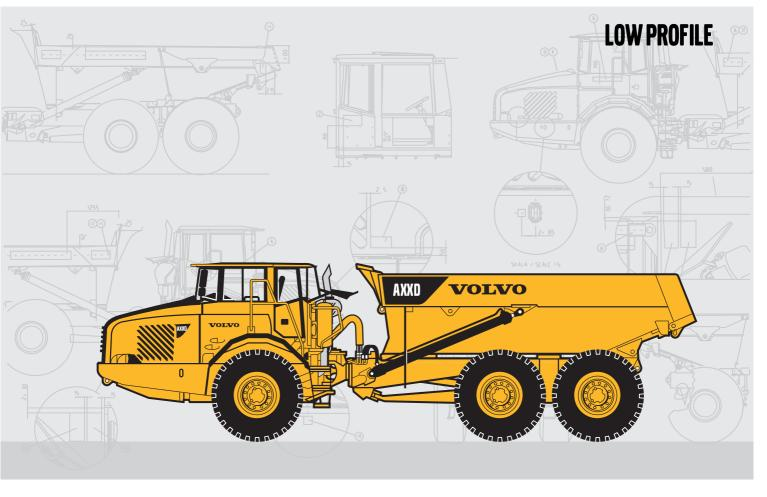
VOLVO ARTICULATED HAULER

A25D/A30D



- Engine output:
 A25D s/n 13001 SAE J1995, Gross 224 kW (305 hp)
 SAE J1349, Net 223 kW (303 hp)
 A30D s/n 12001 SAE J1995, Gross 252 kW (343 hp)
 SAE J1349, Net 251 kW (341 hp)
- Body volume, heaped: A25D: 15,0 m³ A30D: 17,5 m³
- Load capacity: A25D: 24,0 t A30D: 28,0 t

- Volvo cab, designed for high operator visibility, ergonomics and comfort. Low profile cab for underground operation.
- Reduced maintenance time, no daily or weekly grease points.
- Electronic Operator's Communication System
- Volvo high performance low emission, electronically controlled direct injected, turbocharged, intercooled diesel engine.
- Fully automatic planetary transmission, electronically controlled.
- **Hydraulic retarder** integral in transmission.

- Dropbox with longitudinal differential lock
- 100% lock-up differentials.
 One longitudinal and three transverse differential locks.
- Front axle with three-point suspension.
- Volvo terrain bogie, individually oscillating axles and high ground clearance.
- Low profile body, for underground operation
- Volvo Load & Dump Brake.



The A25D - A30D Low Profile in detail

Service

The computerized information system monitors all fluid levels, minimizing daily and weekly service times.

Time to next service and the status of vital vehicle systems is shown to the operator on a display in the instrument panel.

Service accessibility: Fold-down front grill with access ladder to remote filter bank, located in front of engine.

Large, 90° opening hood for total engine access.

Remote drain hoses and swing-out radiator for easy cleaning.

Fill capacities

Crankcase	40 l
Fuel tank	400
Cooling system	115
Transmission total	41
Dropbox	8,5 l
Axles, front/ rear	33 ا
First bogie axle	34
Hydraulic tank	175

Engine

Volvo inline 6-cylinder, direct injected electronically controlled, turbocharged, intercooled 4-stroke low-emission diesel engine with wet replaceable cylinder liners.

Fan: Hydrostatically driven, thermostatically controlled variable speed radiator fan consuming power only when needed.

Engine brake: Exhaust retarder.

A25D

71200	
Make, model	Volvo D9AAAE2*
Make, model	Volvo D9AABE2**
Max power at	35 r/s (2 100 r/min)
SAE J1995 Gross	224 kW (305 hp)
Flywheel power at	35 r/s (2 100 r/min)
SAE J1349 Net, DIN 627	
Max torque at	20 r/s (1 200 r/min)
SAE J1995 Gross	1 700 Nm
SAE J1349 Net, DIN 627	1***1 698 Nm
Displacement total	9.41

With fan operating at full speed, the flywheel power is 210 kW (285 hp) and maximum torque is 1 589 Nm which corresponds to DIN 70020.

A30D

71000	
Make, model	Volvo D9AACE2*
Make, model	Volvo D9AADE2**
Max power at	31,7 r/s (1 900 r/min)
SAE J1995 Gross	252 kW (343 hp)
Flywheel power at	31,7 r/s (1 900 r/min)
SAE J1349 Net, DIN 62	
Max torque at	20 r/s (1 200 r/min)
SAE J1995 Gross	1 700 Nm
SAE J1349 Net, DIN 62	71***1 698 Nm
Displacement total	9.41

With fan operating at full speed, the flywheel power is 238 kW (324 hp) and maximum torque is 1589 Nm which corresponds to DIN 70020.

- *) Meets Europe (EU) step 2.
- **) Meets US (EPA) step 2, California (CARB) step 2 and Europe (EU) step 2.
- ***) with fan at normal speed.

Electrical system

All cables, sockets and pins are identified. Cables are enclosed in plastic conduits and secured to main frame.

Halogen lights. Prewired for options. Connectors meet IP67 standard for waterproofing as necessary.

Voltage	24 V
	2x170 Ah
Alternator	2,24 kW (80 A)
Starter motor	7 kW (9.4 hp)

Drivetrain

Volvo components, specifically designed for hauler applications.

Torque converter: Single-stage with freewheeling stator and automatic lock-up on all gears.

Transmission: Fully automatic planetary transmission with six forward gears and two reverse gears, with a built-in variable hydraulic retarder.

Dropbox: Volvo design, single-stage.

Axles: Volvo design with fully floating axle shafts and planetary type hub reductions.

Differential locks: One longitudinal and three transverse with 100% lock-up function, operator selectable on the move.

Configuration: 6x4 or 6x6 drive, operator selectable on the move.

Torque converter	A25D	
Transmission, Volvo F		
Dropbox	IL 1	IL 1
Axles, Volvo		
Speed:		
Forward		
1		8 km/h
2		12 km/h
3		22 km/h
4		31 km/h
5		40 km/h
6		53 km/h
Reverse		
1		8 km/h
2		13 km/h

Brake system

Dual circuit system with air-hydraulic disc brakes. Meets ISO 3450 and SAE J1473 at total machine weight.

Service brakes: Dry discs on all wheels.

Circuit division: One circuit for front axle and one for bogie axles.

Parking brake: Spring-applied disc brake on the propeller shaft, designed to hold a loaded machine on a grade up to 18%. When the parking brake is applied, the longitudinal differential is locked.

Compressor: Gear-driven by engine transmission.

Retarder: Hydraulic, infinitely variable, integrated in transmission.

Total retarding capability including transmission retarder and exhaust retarder, see graph.

Steering system

Hydromechanical self-compensating articulated steering for safe and accurate high-speed hauling. Fast acting, low effort steering with 3,4 turns lock-to-lock for slow speed maneuverability.

Cylinders: Two double-acting steering cylinders.

Secondary steering: Meets ISO 5010 at total machine weight.

Steering angle: ±45°

Suspension

Volvo's unique maintenance-free 3-point suspension system. The axles are suspended at three points, which results in independent movement needed in rough terrain.

Front axle: One hollow rubber spring on each side. A cross stay provides the stability. Two shock absorbers on each side.

Bogie: Volvo's unique terrain bogie permits long suspension travel and independent wheel movement, keeps the body level, retaining the load.

Cab

Volvo cab, ergonomically designed for high operator comfort and excellent visibility. Wide threshold-free door opening and ergonomic cab entrance. Insulating rubber pads to reduce vibrations. Tilt/ telescopic steering wheel. Overhead console for radio and storage. Dash-mounted Operator's Communication System. Storage bins. Low profile cab reducing the total machine height.

Standard: ROPS/FOPS tested and approved. (ISO 3471, SAE J1040) /(ISO 3449, SAE J231) standards.

Heater and defroster: Filtered fresh air, four-speed fan and pressurized cab to maintain a clean operating environment. Multi-level air outlets and separate defroster vents for all windows.

Operator's seat: Adjustable operator's seat with flameproof upholstery. Retractable seat belt.

Sound level in cab, ISO 6396 74 dB (A)

Hydraulic system

Load-sensing, variable displacement, piston pumps, consume power only when needed.

Pumps: Four engine-driven variable displacement load-sensing piston pumps driven by the flywheel PTO. One ground-dependent piston pump for secondary steering mounted on the dropbox.

Filter: One fibreglass filter with magnetic core.

Pump capacity per pump:

. ab cabacity be.	h ah.
Engine-dependent	140 l/min
Ground-dependent	142 l/min
at shaft speed	52,5 r/s (3 150 r/min)
	25 MPa

	Weights			Ground F	Pressure		Load	Capacity	
Operating weigh	t includes all fluids a	nd operator	At 15% sinka	ge of unloaded	radius and speci	fied weights.	Body volume according to	SAE 2:1	
	A25D	A30D		A25D	A30	D		A25D	A30D
Tires	23,5R25 650/65R25	750/65R25	Tires	23,5R25 650/65R25	750/65R25	23,5R25			
Operating weig	ht unloaded		Unloaded				Std. Body		
Front	12 160 kg	12 500 kg	Front	123 kPa	101 kPa	127 kPa	Load capacity	24 000 kg	28 000 kg
Rear	9 400 kg	10 560 kg	Rear	48 kPa	43 kPa	54 kPa	Body, struck	11,7 m ³	13,6 _m ³
Total	21 560 kg	23 060 kg	Loaded				Body, heaped	15,0 m ³	17,5 m ³
Payload	24 000 kg	28 000 kg	Front	144 kPa	121 kPa	152 kPa	With underhung tailgate		
Total weight			Rear	159 kPa	146 kPa	183 kPa	Body, struck	12,0 m ³	13,8 m ³
Front	14 140 kg	14 990 kg					Body, heaped	15,3 m ³	18,0 m ³
Rear	31 420 kg	36 070 kg					With overhung tailgate		
Total	45 560 kg	51 060 kg					Body, struck	12,1 m ³	14,0 m ³
							Body, heaped	15,6 m ³	18,1 m ³
							With over and under hung tailgate		
							Body, struck	12,1 m ³	
							Body, heaped	15,6 m ³	





Body

Low profile body for underground operation.

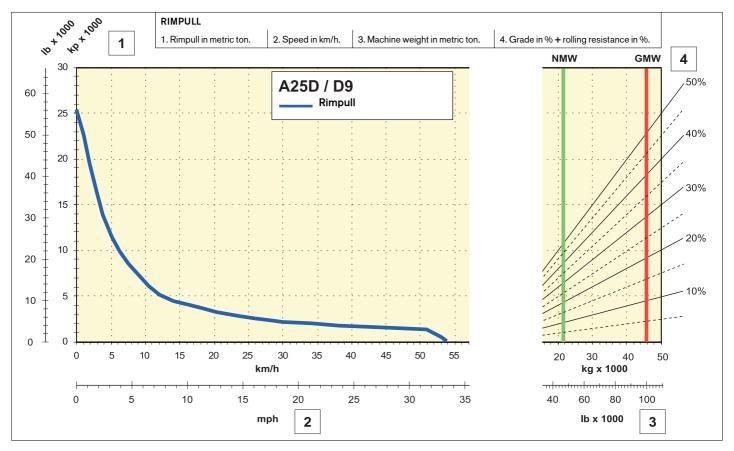
Load and dump brake: With the engine running, the service brakes on bogie axles are applied and transmission is shifted to neutral.

Body material: Hardened and tempered steel body, flat plate design made of high-strenght steel.

Front	8 mm
Sides	12 mm
Bottom	14 mm
Chute	14 mm
Yield strength	1 000 N/mm ²
Tensile strength	1 250 N/mm ²
Hardness	400 HB

Dump Cylinders: Two single-stage doubleacting cylinders.

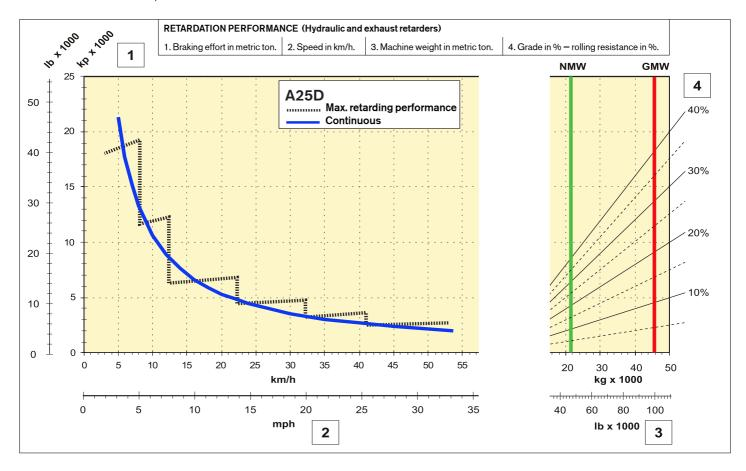
	A25D	A30D
Tipping angle	74°	70°
Tipping time with load		
Lowering time	9 s	9 s

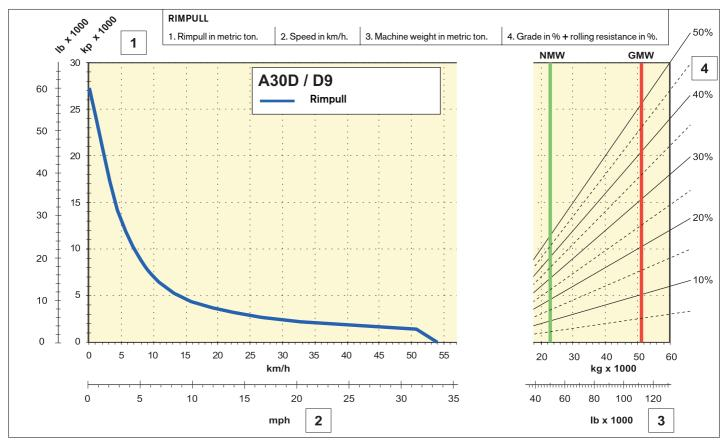


Instructions

Diagonal lines represent total resistance (grade % ± rolling resistance %). Charts based on 0% rolling resistance, standard tires and gearing, unless otherwise stated.

- A. Find the diagonal line with the appropriate total resistance on the right-hand edge of the chart.
- B. Follow the diagonal line downward until it intersects the actual machine weight line, NMW or GMW.
- C. Draw a new line horizontally to the left from the point of intersection until the new line intersects the rimpull or retardation curve.
- D. Read down for vehicle speed.

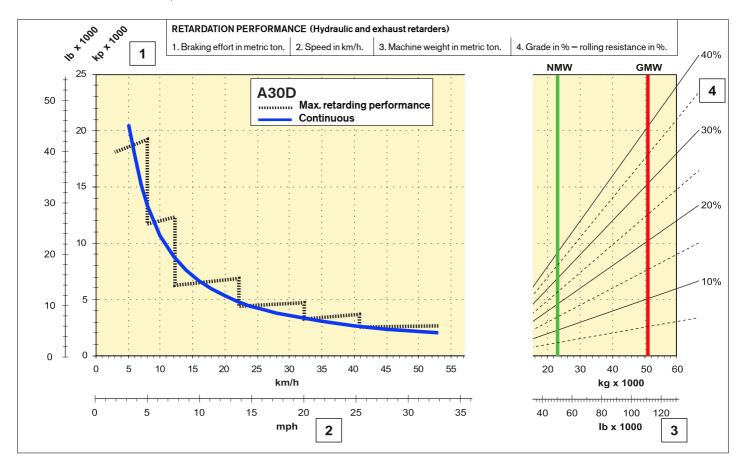




Instructions

Diagonal lines represent total resistance (grade % ± rolling resistance %). Charts based on 0% rolling resistance, standard tires and gearing, unless otherwise stated.

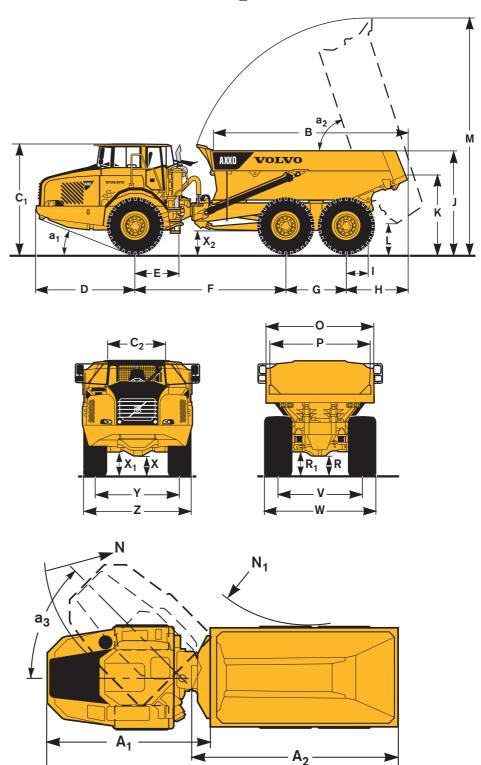
- A. Find the diagonal line with the appropriate total resistance on the right-hand edge of the chart.
- B. Follow the diagonal line downward until it intersects the actual machine weight line, NMW or GMW.
- C. Draw a new line horizontally to the left from the point of intersection until the new line intersects the rimpull or retardation curve.
- D. Read down for vehicle speed.



Specifications A25D - A30D Low profile

Pos	Metric	(mm)	Imperial (Feet		
	A25D	A30D	A25D	A30D	
Α	10 220	10 297	33'6"	33'9"	
A ₁	4 954	4 954	16'3"	16'3"	
A ₂	5 764	6 002	18'11"	19'8"	
В	5 152	5 339	16'11"	17'6"	
С	3 428	3 428	11'3"	11'3"	
C ₁	3 048	3 048	10'0"	10'0"	
C ₁ **	2 998	2 998	9'10"	9'10"	
C ₂	1 768	1 768	5'10"	5'10"	
C ₃	3 760	3 834	12'4"	12'7"	
D	2 764	2 764	9'1"	9'1"	
Е	1 210	1 210	4'0"	4'0"	
F	4 175	4 1 7 5	13'8"	13'8"	
G	1 670	1 670	5'6"	5'6"	
Н	1 610	1 688	5'3"	5'6"	
- 1	608	608	2'0"	2'0"	
J	2 778	2 856	9'1"	9'4"	
J **	2 728	2 806	8'11"	9'2"	
Κ	2 102	2 181	6'11"	7'2"	
K**	2 052	2 131	6'9"	7'0"	
L	677	686	2'3"	2'3"	
М	6 399	6 404	21'0"	21'0"	
M **	6 346	6313	20'10"	20'9"	
N	8 105	8 1 0 5	26'7"	26'7"	
N ₁	4 079	4 037	13'5"	13'3"	
0	2 700	2 900	8'10"	9'6''	
Р	2 490	2 706	8'2"	8'11"	
R	512	513	1'8"	1'8"	
R ₁	634	635	2'1"	2'1"	
U	3 257	3310	10'8"	10'10"	
٧	2 258	2 2 1 6	7'5"	7'3"	
V*		2 258		7'5"	
W	2 859	2 941	9'5"	9'8"	
W*		2 859		9'5"	
Х	456	456	1'6"	1'6"	
Х ₁	581	582	1'11"	1'11"	
X ₂	659	659	2'2"	2'2"	
Υ	2 258	2 2 1 6	7'5"	7'3"	
Y*		2 258		7'5"	
Z	2 859	2 941	9'5"	9'8"	
Z*		2 859		9'5"	
a ₁	23,5°	23,5°			
a ₂	74°	70°			
аз	45°	45°			
A25D: Unloaded machine with 23,5R25					

A25D: Unloaded machine with 23,5R25
**A25D: Unloaded machine with 650/65R25
A30D: Unloaded machine with 750/65R25
* A30D with optional 23,5R25 tires



STANDARD EQUIPMENT

Safety

ROPS/FOPS protected cab Service platform for ease of service Anti-slip material on hood and fenders

Hazard lights Horn

Protective grille for rear window

Rear view mirrors

Retractable 3 inch safety belt

Secondary steering

Steering joint locking assembly

Dump body lock Handrails on fenders Intermittent wiper control Windshield washers

Tilt/telescopic steering wheel

Cab heater with filtered fresh air and defroster

Overhead console for radio

Sun visor

Tinted glass

Can holder /storage tray

Cigarette lighter

Ashtray

Space for lunch cooler

Storage box

Engine

Direct injected, electronically controlled

Turbocharged, intercooled

Remote oil drainage plug

Remote oil filters for ease of access

Preheater for easier cold starts

Coolant filter

Electric system

Aternator, 55 A

Battery disconnect switch

Electrical outlets, 24V in cab Liahts:

- Headlights
- · Parking lights
- Direction indicators
- Rear lights
- Reverse lights
- Brake lights
- Cab lighting
- Instrument lighting

Pilot lamps for all switches

Operator information interface

Gauges:

- Speedometer
- Tachometer
- Brake pressure
- Fuel
- Transmission oil temperature

Warning lamps grouped and easy to read Central warning (3 levels) for all vital functions

Central positioned information display:

- Automatic pre-start checks
- Operation information, easy-to-find menu
- Trouble shooting diagnostics
- Hour meter
- Clock
- Machine settings

Cab

Low profile cab for underground operation

Drivetrain

Automatic transmission

Torque converter with automatic lock-up

Variable hydraulic transmission retarder

Drop box, single stage

6x4 or 6x6 operator selectable drive modes

100% longitudinal differential lock

100% differential locks in all axles

Brakes

Air-hydraulic disc brakes Two circuit brake system

Parking brake on prop shaft

Body

Low profile body

Body prepared for exhaust heating

Load and Dump brake

Tires

A25D: 23,5R25

A30D: 750/65R25

Other

Air drier

OPTIONAL EQUIPMENT

Safety

Fire-extinguisher and first aid kit

Service and maintenance

Tool kit with tire inflation unit Electrical hood opening

Extra air cleaner, heavy duty Extra air cleaner, oil bath type External emergency engine stop Delayed engine stop Electric engine heater (120V or 240V) Engine and cab heater, diesel **
Fast fuel filling system **

Electrical

Work lights, roof mounted Work lights, reverse, fender mounted Rotating beacon, collapsible mount Rotating beacon at rear end ** Reverse alarm Rear vision system Anti-theft system (prevents engine start) Head lights for left hand side traffic Alternator, heavy duty 80 A Battery charger ** Jump start connection, NATO ** Back up light, extra ** Cab heater, electrical **

Air suspended, electrically heated operator's seat

Rotating drivers seat 180° **

Seat cover **

Instructor seat with safety belt

Electrically heated rear-view mirrors

Air conditioning

Radio installation kit

Radio

Cable kit for cab heater (120V or 240V)

Solar guard film Stick steering system for reverse travelling **

Steering wheel for reverse travelling **

Throttle pedal for reverse travelling

Brake pedal for reverse travelling *

Rear view mirrors for reverse travelling **

Exhaust pipe moved for reverse travelling ** Washer and wiper for rear window **

External

Rear mudflaps

Additional front bumper (rubber)

Attachments

Body with sight hole in head board (Twin Steer) **

Body exhaust heating kit

Underhung tailgate, link operated

Overhung tailgate, link operated (only in combina-

tion with underhung gate) Overhung tailgate, wire operated

A30D

Underhung tailgate, link operated Overhung tailgate, wire operated

Wear plates

Tires

A25D: 650/65R25 A30D: 23,5R25

Synthetic hydraulic oil (biologically degradable) Arctic oil kit

Toolbox

Dumping angle limitation (hydraulic) ** Towing Hitch

(* * Special Optional Equipment)

Under our policy of continual product improvement, we reserve the right to change specifications and design without prior notice. The illustrations do not necessarily show the standard version of the machine.