
volvo articulated hauler A25D/A30D



Engine output: A25D: SAE J1995, Gross 228 kW (310 hp) SAE J1349, Net 227 kW (309 hp) A30D: SAE J1995, Gross 242 kW (329 hp) SAE J1349, Net 241 kW (328 hp)

- Body volume, heaped: A25D: 15,0 m³ A30D: 17,5 m³
- Load capacity: A25D: 24,0 t A30D: 28,0 t

- Volvo cab, designed for high operator visibility, ergonomics and comfort. Low profile cab for underground operation.
- Reduced maintenance time, no daily or weekly grease points.
- Electronic Operator's
 Communication System
- Volvo high performance low emission, electronically controlled direct injected, turbocharged, intercooled diesel engine.
- Fully automatic planetary transmis sion, electronically controlled.
- Hydraulic retarder integral in transmission.

- Dropbox with longitudinal differential lock
- **100% lock-up differentials.** One longitudinal and three transverse differential locks.
- Front axle with three-point suspension.
- Volvo terrain bogie, individually oscillating axles and high ground clearance.
- Low profile body, for underground operation
- Volvo Load & Dump Brake.



The A25D - A30D Low Profile in detail

Service

The computerized information system monitors all fluid levels, minimizing daily and weekly service times.

Time to next service and the status of vital vehicle systems is shown to the operator on a display in the instrument panel.

Service accessibility: Fold-down front grill with access ladder to remote filter bank, located in front of engine.

Large, 90° opening hood for total engine

access. Remote drain hoses and swing-out radiator

for easy cleaning.

Fill capacities

Crankcase Fuel tank	
Cooling system	
Transmission total	41
Dropbox	8,5
Axles, front/ rear	
First bogie axle	
Hydraulic tank	

Engine

Volvo inline 6-cylinder, direct injected electronically controlled, turbocharged, intercooled 4-stroke low-emission diesel engine with wet replaceable cylinder liners.

Fan: Hydrostatically driven, thermostatically controlled variable speed radiator fan consuming power only when needed.

Engine brake: Exhaust retarder.

A25D

Make, model	Volvo D10BACE2*
Make, model	Volvo D10BADE2**
Max power at	33,3 r/s (2 000 r/min)
SAE J1995 Gross	228 kW (310 hp)
Flywheel power at	33,3 r/s (2 000 r/min)
SAE J1349 Net, DIN 627	1*** .227 kW (309 hp)
Max torque at	22,5 r/s (1 350 r/min)
SAE J1995 Gross	1 375 Nm
SAE J1349 Net, DIN 627	1***1 365 Nm
Displacement total	

With fan operating at full speed, the flywheel power is 214 kW (291 hp) and maximum torque is 1 276 Nm which corresponds to DIN 70020.

A30D

Make, model	Volvo D10BAAE2*
Make, model	Volvo D10BABE2**
Max power at	33,3 r/s (2 000 r/min)
SAE J1995 Gross	
Flywheel power at	33,3 r/s (2 000 r/min)
SAE J1349 Net, DIN 627	
Max torque at	22,5 r/s (1 350 r/min)
SAE J1995 Gross	1 420 Nm
SAE J1349 Net, DIN 627	71***1 410 Nm
Displacement total	

With fan operating at full speed, the flywheel power is 228 kW (310 hp) and maximum torque is 1 321 Nm which corresponds to DIN 70020.

*) Meets US (EPA) step 2, California (CARB) step 2 and Europe (EU) step 2.

**) Meets Europe (EU) step 2.

***) with fan at normal speed.

Electrical system

All cables, sockets and pins are identified. Cables are enclosed in plastic conduits and secured to main frame.

Halogen lights. Prewired for options. Connectors meet IP67 standard for waterproofing as necessary.

Voltage	
Battery capacity	
Alternator	1,54 kW (55 A)
Starter motor	

Drivetrain

Volvo components, specifically designed for hauler applications.

Torque converter: Single-stage with freewheeling stator and automatic lock-up on all gears.

Transmission: Fully automatic planetary transmission with six forward gears and two reverse gears, with a built-in variable hydraulic retarder.

Dropbox: Volvo design, single-stage.

Axles: Volvo design with fully floating axle shafts and planetary type hub reductions.

Differential locks: One longitudinal and three transverse with 100% lock-up function, operator selectable on the move.

Configuration: 6x4 or 6x6 drive, operator selectable on the move.

	A25D	A30D
Torque converter	2,37:1	2,37:1
Transmission, Volvo	PT 1560	PT 1560
Dropbox	IL 1	IL 1
Axles, Volvo	AH 56	AH 64

Speed:

Forward	
1	8 km/h
2	
3	
4	
5	
6	
Reverse	
1	
2	

Brake system

Dual circuit system with air-hydraulic disc brakes. Meets ISO 3450 and SAE J1473 at total machine weight.

Service brakes: Dry discs on all wheels.

Circuit division: One circuit for front axle and one for bogie axles.

Parking brake: Spring-applied disc brake on the propeller shaft, designed to hold a loaded machine on a grade up to 18%. When the parking brake is applied, the longitudinal differential is locked.

Compressor: Gear-driven by engine transmission.

Retarder: Hydraulic, infinitely variable, integrated in transmission.

Total retarding capability including transmission retarder and exhaust retarder, see graph.

Steering system

Hydromechanical self-compensating articulated steering for safe and accurate highspeed hauling. Fast acting, low effort steering with 3,4 turns lock-to-lock for slow speed maneuverability.

Cylinders: Two double-acting steering cylinders.

Secondary steering: Meets ISO 5010 at total machine weight.

Steering angle: ±45°

Suspension

Volvo's unique maintenance-free 3-point suspension system. The axles are suspended at three points, which results in independent movement needed in rough terrain.

Front axle: One hollow rubber spring on each side. A cross stay provides the stability. Two shock absorbers on each side.

Bogie: Volvo's unique terrain bogie permits long suspension travel and independent wheel movement, keeps the body level, retaining the load.

Cab

Volvo cab, ergonomically designed for high operator comfort and excellent visibility. Wide threshold-free door opening and ergonomic cab entrance. Insulating rubber pads to reduce vibrations. Tilt/ telescopic steering wheel. Overhead console for radio and storage. Dash-mounted Operator's Communication System. Storage bins. Low profile cab reducing the total machine height.

Standard: ROPS/FOPS tested and approved. (ISO 3471, SAE J1040) /(ISO 3449, SAE J231) standards.

Heater and defroster: Filtered fresh air, four-speed fan and pressurized cab to maintain a clean operating environment. Multi-level air outlets and separate defroster vents for all windows.

Operator's seat: Adjustable operator's seat with flameproof upholstery. Retractable seat belt.

Sound level in cab, ISO 6396 74 dB (A) $\,$

Hydraulic system

Load-sensing, variable displacement, piston pumps, consume power only when needed.

Pumps: Four engine-driven variable displacement load-sensing piston pumps driven by the flywheel PTO. One grounddependent piston pump for secondary steering mounted on the dropbox.

Filter: One fibreglass filter with magnetic core.

Pump capacity per pump:

Engine-dependent	140 l/min
Ground-dependent	142 l/min
at shaft speed	52,5 r/s (3 150 r/min)
Working pressure	25 MPa

v	/eights			Ground F	Pressure		Load	Capacity	
Operating weight inc	ludes all fluids ar	nd operator	At 15% sinkage of unloaded radius and specified weights.		becified weights. Body volume according to SAE 2:1				
	A25D	A30D		A25D	A30	D		A25D	A30D
Tires	23,5R25 650/65R25	750/65R25	Tires	23,5R25 650/65R25	750/65R25	23,5R25			
Operating weight	unloaded		Unloaded				Std. Body		
Front	12160 kg	12 500 kg	Front	123 kPa	101 kPa	127 kPa	Load capacity	24 000 kg	28 000 kg
Rear	9 400 kg	10 560 kg	Rear	48 kPa	43 kPa	54 kPa	Body, struck	11,7 m ³	13,6 _m ³
Total	21 560 kg	23 060 kg	Loaded				Body, heaped	15,0 m ³	17,5 m ³
Payload	24 000 kg	28 000 kg	Front	144 kPa	121 kPa	152 kPa	With underhung tailgate		
Total weight			Rear	159 kPa	146 kPa	183 kPa	Body, struck	12,0 m ³	13,8 m ³
Front	14 140 kg	14 990 kg					Body, heaped	15,3 m ³	18,0 m ³
Rear	31 420 kg	36 070 kg					With overhung tailgate		
Total	45 560 kg	51 060 kg					Body, struck	12,1 m ³	14,0 m ³
							Body, heaped	15,6 m ³	18,1 m ³
							With over and under hung tailgate		
							Body, struck	12,1 m ³	
							Body, heaped	15,6 m ³	



Body

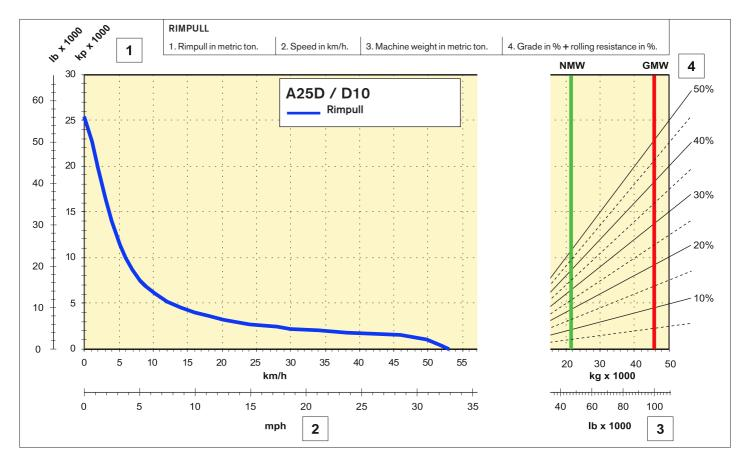
Low profile body for underground operation.

Load and dump brake: With the engine running, the service brakes on bogie axles are applied and transmission is shifted to neutral. **Body material:** Hardened and tempered steel body, flat plate design made of high-strenght steel.

8 mm
12 mm
14 mm
14 mm
1 250 N/mm ²
360 HB

Dump Cylinders: Two single-stage doubleacting cylinders.

	A25D	A30D
Tipping angle	74°	70°
Tipping time with load	12 s	12 s
Lowering time	9 s	9 s



Instructions

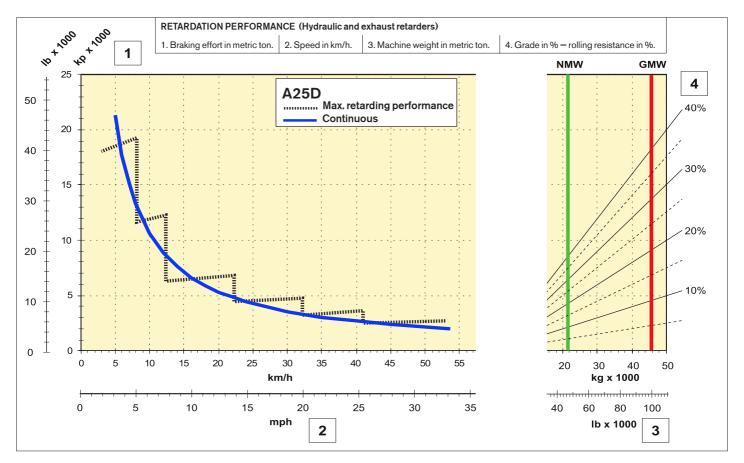
Diagonal lines represent total resistance (grade % ± rolling resistance %). Charts based on 0% rolling resistance, standard tires and gearing, unless otherwise stated.

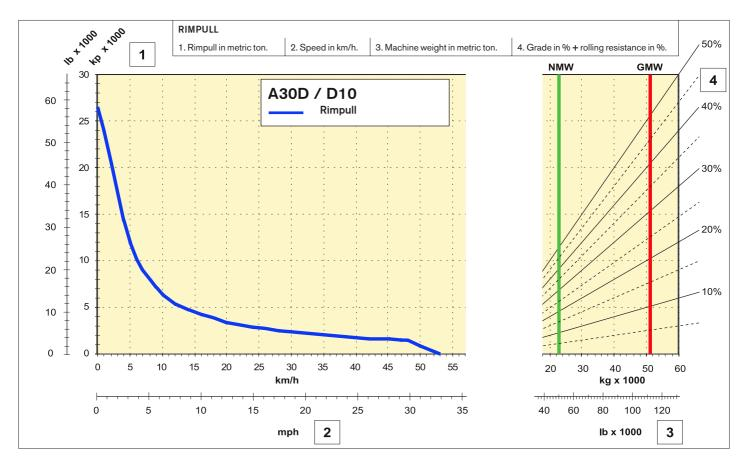
A. Find the diagonal line with the appropriate total resistance on the right-hand edge of the chart.

B. Follow the diagonal line downward until it intersects the actual machine weight line, NMW or GMW.

C. Draw a new line horizontally to the left from the point of intersection until the new line intersects the rimpull or retardation curve.

D. Read down for vehicle speed.

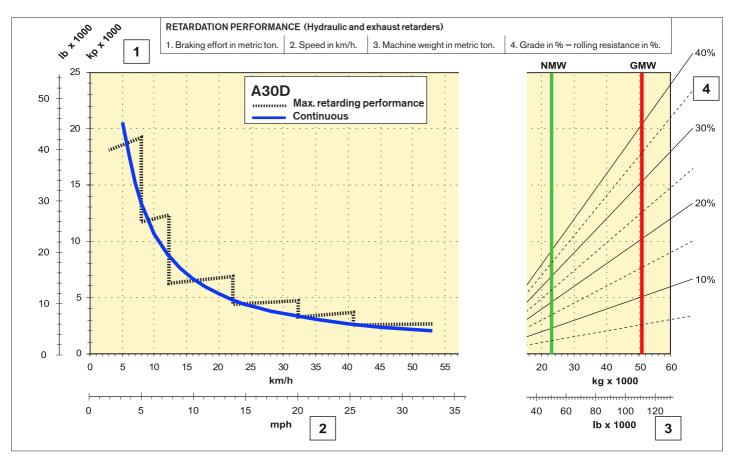




Instructions

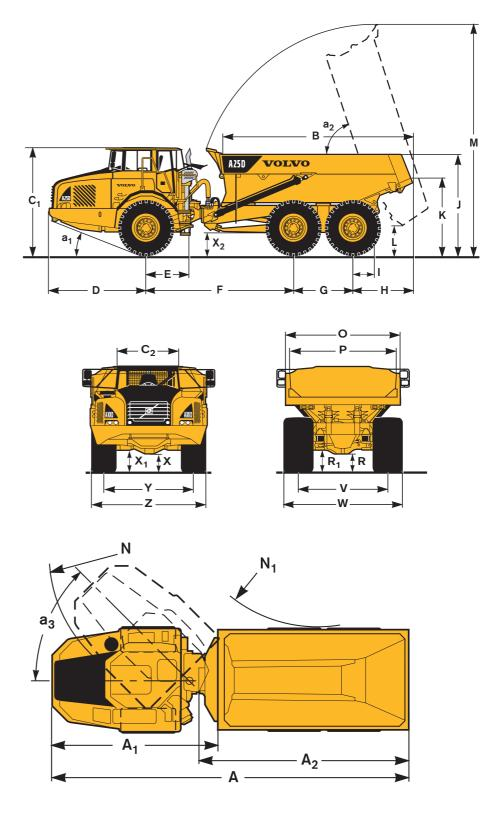
Diagonal lines represent total resistance (grade % ± rolling resistance %). Charts based on 0% rolling resistance, standard tires and gearing, unless otherwise stated.

- A. Find the diagonal line with the appropriate total resistance on the right-hand edge of the chart.
- B. Follow the diagonal line downward until it intersects the actual machine weight line, NMW or GMW.
- C. Draw a new line horizontally to the left from the point of intersection until the new line intersects the rimpull or retardation curve.
- D. Read down for vehicle speed.



Specifications A25D - A30D Low profile

Pos	Metric	(mm)	nm) Imperial (F	
	A25D	A30D	A25D	A30D
А	10 220	10 297	33'6"	33'9"
A ₁	4 954	4 954	16'3"	16'3"
A ₂	5 764	6 0 0 2	18'11"	19'8"
B	5 152	5 339	16'11"	17'6"
С	3 428	3 4 2 8	11'3"	11'3"
C ₁	3 048	3 0 4 8	10'0"	10'0"
C ₁ **	2 998	2 9 9 8	9'10"	9'10"
C ₂	1 768	1 768	5'10"	5'10"
C ₃	3 760	3 8 3 4	12'4"	12'7"
D	2 764	2 764	9'1"	9'1"
E	1 210	1 210	4'0"	4'0"
F	4 175	4 1 7 5	13'8"	13'8"
G	1 670	1 670	5'6"	5'6"
H	1 610	1 688	5'3"	5'6"
	608	608	2'0"	2'0"
J	2 778	2 856	9'1"	9'4"
J **	2 728	2 806	8'11"	9'2"
ĸ	2 1 0 2	2 181	6'11"	7'2"
K**	2 052	2 131	6'9"	7'0"
L	677	686	2'3"	2'3"
M	6 3 9 9	6 4 0 4	21'0"	21'0"
M **	6 346	6313	20'10"	20'9"
N	8 105	8 1 0 5	26'7"	26'7"
N ₁	4 079	4 037	13'5"	13'3"
0	2 700	2 900	8'10"	9'6"
P	2 490	2 706	8'2"	8'11"
R	512	513	1'8"	1'8"
R ₁	634	635	2'1"	2'1"
U	3 257	3 3 1 0	10'8"	10'10"
v	2 258	2 2 1 6	7'5"	7'3"
V*	2 200	2 2 5 8	70	7'5"
Ŵ	2 859	2 941	9'5"	9'8"
W*	2 000	2 859		9'5"
x	456	456	1'6"	1'6"
X ₁	581	582	1'11"	1'11"
	659	659	2'2"	2'2"
Х ₂ Ү	2 258	2 2 1 6	2 2 7'5"	7'3"
Y*	2 200	2 2 5 8	/ 5	7'5"
Z	2 859	2 9 4 1	9'5"	9'8"
Z*	2003	2 941		9'5"
	23,5°	2 0 3 9 23,5°		3.5
a ₁	23,5 74°	23,5 70°		
a2	74 45°	45°		
a3 ▲25D			23 5P25	
A25D: Unloaded machine with 23,5R25 **A25D: Unloaded machine with 650/65R25 A30D: Unloaded machine with 750/65R25 * A30D with optional 23,5R25 tires				



STANDARD EQUIPMENT

Safety

ROPS/ FOPS protected cab Service platform for ease of service Anti-slip material on hood and fenders Hazard lights Horn Protective grille for rear window Rear view mirrors Retractable 3 inch safety belt Secondary steering Steering joint locking assembly Dump body lock Handrails on fenders Intermittent wiper control Windshield washers

Comfort

Tilt/telescopic steering wheel Cab heater with filtered fresh air and defroster Overhead console for radio and storage Sun visor Tinted glass Can holder /storage tray Cigarette lighter Ashtray Space for lunch cooler Storage box

Engine

Direct injected, electronically controlled Turbocharged, intercooled Remote oil drainage plug Remote oil filters for ease of access Preheater for easier cold starts Coolant filter

Electric system

- Aternator, 55 A Battery disconnect switch Electrical outlets, 24V in cab Lights:
- Headlights
- Parking lightsDirection indicators
- Rear lights
- Reverse lights
- Brake lights
- Cab lighting
- Instrument lighting
- Pilot lamps for all switches

Operator information interface

- Gauges:
- Speedometer
- Tachometer
- Brake pressure
- Fuel
- Transmission oil temperature

Warning lamps grouped and easy to read Central warning (3 levels) for all vital functions

Central positioned information display:

- Automatic pre-start checks
- Operation information, easy-to-find menu
- Trouble shooting diagnostics
- Hour meter
- Clock
- Machine settings

Cab

Low profile cab for underground operation

Drivetrain

Automatic transmission Torque converter with automatic lock-up Variable hydraulic transmission retarder Drop box, single stage 6x4 or 6x6 operator selectable drive modes 100% longitudinal differential lock 100% differential locks in all axles

Brakes

Air-hydraulic disc brakes Two circuit brake system Parking brake on prop shaft

Body

Low profile body Body prepared for exhaust heating Load and Dump brake

Tires

A25D: 23,5R25 A30D: 750/65R25

Other

Air drier

OPTIONAL EQUIPMENT

Safety

Fire-extinguisher and first aid kit

Service and maintenance

Tool kit with tire inflation unit Electrical hood opening

Engine

Extra air cleaner, heavy duty Extra air cleaner, oil bath type External emergency engine stop Delayed engine stop Electric engine heater (120V or 240V) Engine and cab heater, diesel ** Fast fuel filling system **

Electrical

Work lights, roof mounted Work lights, reverse, fender mounted Rotating beacon, collapsible mount Rotating beacon at rear end ** Reverse alarm Rear vision system Anti-theff system (prevents engine start) Head lights for left hand side traffic Alternator, heavy duty 80 A Battery charger ** Jump start connection, NATO ** Back up light, extra ** Cab heater, electrical **

Cab

Air suspended, electrically heated operator's seat Rotating drivers seat 180° * Seat cover ** Instructor seat with safety belt Electrically heated rear-view mirrors Air conditioning Radio installation kit Radio Cable kit for cab heater (120V or 240V) Solar guard film Stick steering system for reverse travelling ** Steering wheel for reverse travelling * Throttle pedal for reverse travelling * Brake pedal for reverse travelling * Rear view mirrors for reverse travelling ** Exhaust pipe moved for reverse travelling ** Washer and wiper for rear window **

External

Rear mudflaps Additional front bumper (rubber)

Attachments

Body with sight hole in head board (Twin Steer) **

Body

Body exhaust heating kit

A25D

Underhung tailgate, link operated Overhung tailgate, link operated (only in combination with underhung gate) Overhung tailgate, wire operated

A30D Underhung tailgate, link operated Overhung tailgate, wire operated

Wear plates

Tires

A25D: 650/65R25 A30D: 23,5R25

Other

Synthetic hydraulic oil (biologically degradable) Arctic oil kit Toolbox Dumping angle limitation (hydraulic) **

(* * Special Optional Equipment)

Under our policy of continual product improvement, we reserve the right to change specifications and design without prior notice. The illustrations do not necessarily show the standard version of the machine.



Construction Equipment

Ref. No 21 1 669 4169 English Sweden 2003-04 ART Volvo Växjö